Hally Labels Pty Ltd

PRIMARY CONTACT

Nigal Tutty

PRIMARY INDUSTRY SECTOR

Packaging Manufacturer

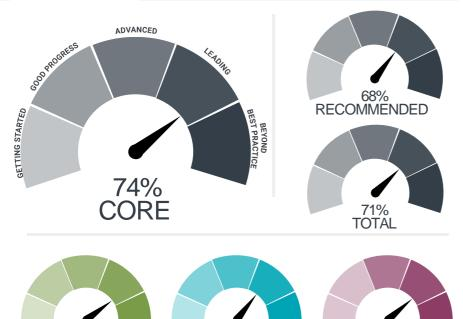
PACKAGING SUPPLY CHAIN POSITION

Manufacturer

REPORTING PERIOD

Financial Year: 1st July - 30th Jun

DASHBOARD



OUTCOMES

SUMMARY

For the 2019 APCO Annual Report, your organisation has obtained a score of 74% for the core criteria, achieving *Performance Level 4 (Leading)*. Five out of six recommended criteria were answered. On average, quantitative data was collected with 'High' accuracy.

INDICATORS

This Performance Summary shows your organisation's performance against the APCO Packaging Sustainability Framework. This document will not be made public by APCO - it is for your internal reporting and APCO record keeping purposes only.

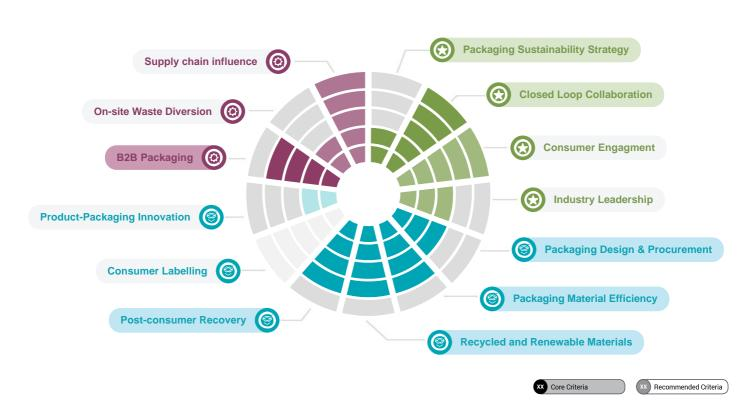
CORE: All core criteria.

RECOMMENDED: All answered recommended criteria. **TOTAL:** Sum of all core and answered recommended criteria.

LEADERSHIP, **OUTCOMES**, **OPERATIONS**: Core and answered recommended criteria for each category.

CRITERIA SCORES

LEADERSHIP

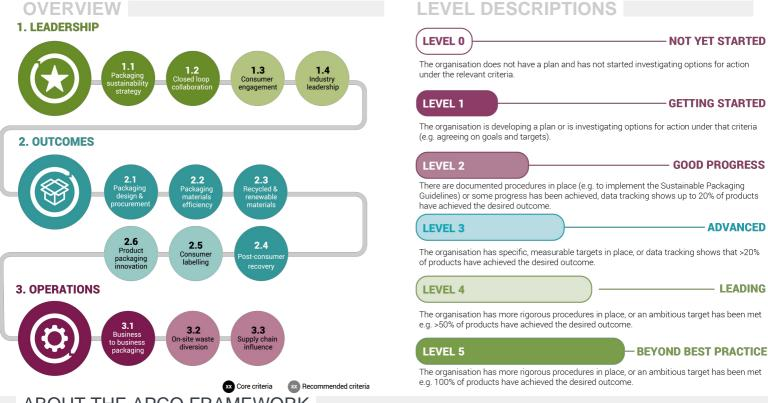


OPERATIONS



Hally Labels Pty Ltd

REPORTING FRAMEWORK



ABOUT THE APCO FRAMEWORK

The APCO Packaging Sustainability Framework (the Framework) aims to provide a consistent and transparent framework for assessing and tracking packaging sustainability across organisations. The Framework consists of thirteen independent criteria that belong to three separate categories. These categories are (i) Leadership, (ii) Packaging Outcomes and (iii) Operations. The diagram above shows the different criteria included within each of these three categories.

There are two types of criteria within the Framework:

- Core criteria are mandatory and must be answered by all Members when completing the Annual Reporting Tool.
- Recommended criteria are not mandatory, but Members are encouraged to complete as many recommended criteria as possible.

Each criteria is divided into five levels of performance ranging from 'getting started' to 'beyond best practice'. The Reporting Tool assigns a performance level to each criteria and overall performance levels / scores based on your organisation's responses. The diagram above illustrates the key differences between performance levels. Please see www.packagingcovenant.org.au for more information.

ABOUT APCO

APCO is a co-regulatory, not for profit organisation that partners with government and industry to reduce the harmful impact of packaging on the Australian environment. APCO promotes sustainable design and recycling initiatives, waste to landfill reduction activities and circular economy projects.

APCO annual reporting is a key Membership activity, providing Member organisations with a transparent method to track their packaging sustainability performance. Annual reporting also supplies APCO with valuable data and information to identify industry trends and advancements.



Hally Labels Pty Ltd

LEADERSHIP

EXISTING LEVEL

NEXT LEVEL

Criteria 1.1 PACKAGING SUSTAINABILITY STRATEGY

Good Progress

Targets that are specific, measurable and time-based.

Advanced

Integrate your strategy into business policies and processes.

Criteria 1.2 CLOSED LOOP COLLABORATION

Beyond Best Practice

Your organisation has introduced a formal process to continually identify new opportunities for collaboration or to improve existing initiatives.

Beyond Best Practice

Your organisation has achieved the highest level possible within the Annual Reporting Tool for this criteria. For your organisation to maintain this level of performance, your organisation will need to show you are continuously looking for improvement opportunities, with supporting evidence.

Criteria 1.3 CONSUMER ENGAGEMENT

Beyond Best Practice

Your organisation is engaging consumers through: (1) Through information on your website or other publications. (2) Through on-pack claims or labels.

- (3) Through the design of packaging to reduce the impacts of consumption.
- (4) Through marketing campaigns.

Beyond Best Practice

Your organisation has achieved the highest level possible within the Annual Reporting Tool for this criteria. For your organisation to maintain this level of performance, your organisation will need to show you are continuously looking for improvement opportunities, with supporting evidence.

Criteria 1.4 INDUSTRY LEADERSHIP

Advanced

Your organisation: (1) Is investigating actions to improve packaging sustainability through collaboration and industry leadership. (2) Is involved in multiple programs or initiatives to improve packaging sustainability through collaboration and industry leadership.

Leading

(1) Look for opportunities that allow you to submit your organisation's leadership initiative(s) for an award or other formal process for external recognition. (2) Look for opportunities that allow you to actively engage with peers and/or the community to promote packaging sustainability, and share sustainability knowledge for non-commercial purposes.

OUTCOMES

Criteria 2.1 PACKAGING DESIGN AND PROCUREMENT

Advanced

Your organisation is continuing to design or review packaging with reference to the Sustainable Packaging Guidelines (SPG) or equivalent. More than 20% of your products have had their packaging designed or reviewed using this process.

Leading

Continue to design or review your packaging with reference to the Sustainable Packaging Guidelines (SPG) or equivalent. Aim to review the packaging for at least 80% of your products. Improve the rigour of packaging assessments for at least 50% of your products using Life Cycle Assessment (LCA) or similar life cycle tool.



Hally Labels Pty Ltd

OUTCOMES

EXISTING LEVEL

Criteria 2.2 PACKAGING MATERIAL EFFICIENCY

Leading

Your organisation has data showing that more than 50% of products have had their packaging weight reduced or optimised for material efficiency.

NEXT LEVEL

Beyond Best Practice

Continue to collect data and monitor progress towards material efficiency. Aim to have data showing all products have had their packaging optimised for material efficiency. Ensure that you can provide evidence of the process used to evaluate optimisation.

Criteria 2.3 RECYCLED AND RENEWABLE MATERIALS

Leading

Your organisation has data showing that more than 50% of products have packaging that incorporates recycled or renewable content or has been optimised for recycled and renewable content.

Beyond Best Practice

Continue to collect data and monitor progress. Aim to have data showing all of products have optimised the renewable and/or recycled content of packaging

Criteria 2.4 POST-CONSUMER RECOVERY

Leading

Your organisation has data showing that more than 50% of products have primary packaging that can be recovered through existing post-consumer recovery systems and these systems achieve the highest potential environmental value.

Beyond Best Practice

Continue to collect data and monitor progress. Aim to have data showing that all of your products have primary packaging that can be recovered through existing post-consumer recovery systems, and that these recovery systems achieve the highest potential environmental value.

Criteria 2.5 CONSUMER LABELLING

Not Relevant

Your organisation has indicated that this criteria is not relevant.

Not Relevant

Your organisation has indicated that this criteria is not relevant.

Criteria 2.6 PRODUCT-PACKAGING INNOVATION

Good Progress

Your organisation has data showing the percentage of your product-packaging systems that have been evaluated using Life Cycle Assessment (LCA) or similar to identify any remaining opportunities for innovation. Up to 20% of product-packaging systems have been evaluated, and packaging outcomes have been optimised.

Advanced

Continue to evaluate product-packaging systems. Aim to have data showing that more than 20% of product-packaging systems have been evaluated using Life Cycle Assessment (LCA) or similar, and packaging outcomes have been optimised.



Hally Labels Pty Ltd

OPERATIONS

EXISTING LEVEL

NEXT LEVEL

Criteria 3.1 BUSINESS TO BUSINESS PACKAGING

Leading

Your organisation has data showing more than a 50% reduction in absolute or relative consumption of single-use business-to-business (B2B) packaging to customers, or more than 50% has been optimised for efficiency and reuse.

Beyond Best Practice

Continue to investigate opportunities to reduce business-to-business (B2B) packaging. Aim to have data showing all B2B packaging has been optimised for efficiency and reuse.

Criteria 3.2 ON-SITE WASTE DIVERSION

Good Progress

Your organisation has data showing up to 20% of the solid waste generated at your facilities (factories, warehouses, offices, retail stores etc.) is diverted from landfill

Advanced

Investigate opportunities to divert more than 20% of the solid waste generated at your facilities (factories, warehouses, offices, retail stores etc.) from landfill.

Criteria 3.3 SUPPLY CHAIN INFLUENCE

Beyond Best Practice

Your organisation is engaging its supply chain by: (1) Communicating goals and guidelines. (2) Providing support to suppliers to improve their understanding of your goals and strategies. (3) Collaborating with key suppliers to share knowledge. (4) Evaluating risks and opportunities for influence. (5) Monitoring supplier compliance with packaging sustainability.

Beyond Best Practice

Your organisation has achieved the highest level possible within the Annual Reporting Tool for this criteria. For your organisation to maintain this level of performance, your organisation will need to show you are continuously looking for improvement opportunities, with supporting evidence.

NEXT STEPS

This Performance Summary shows your organisation's performance against the APCO Packaging Sustainability Framework. The scores have been calculated by the Annual Reporting Tool based on the responses you provided. A full explanation is available on the the Annual Reporting Tool website under the Information section. See www.australianpackagingassessment.com.au.

Complementary to this Performance Summary, two additional reports will be produced:

ANNUAL REPORT AND ACTION PLAN: This will be your public facing document, combining your organisation's annual reporting results and new action plan targets to document progress towards the APCO Packaging Sustainability Framework criteria.

BENCHMARKING REPORT: This is a tailored report that will be made available when all APCO Members have submitted their annual reports. The Benchmarking Report will enable you to compare your organisation's performance against other APCO Members.

DISCLAIMER

The copyright owners of this report are The Australian Packaging Covenant Organisation (APCO) and the University of Technology Sydney (UTS). The data contained within this report is owned exclusively by APCO. This report (including all text, images and attachments) has been prepared for the exclusive use and benefit of the copyright holders and each addressee(s) only. The copyright owners give their consent and grant a limited licence to each addressee(s) for the use of this report, in its entirety, to be reproduced, distributed and communicated to third parties or made public at the discretion of the addressee(s). All other rights are strictly reserved. The addressee(s) is not permitted to reproduce, distribute or communicate separate subsections, images or individual pages of this report. The report can only be reproduced, distributed or communicated in full. The information contained in this report does not constitute investment or business advice and addressee(s) should not rely on the information for such purposes. All addressee(s) should obtain their own independent advice before making any financial decisions based on the information included in this report. 2017 -2019 ©.

Suite 1102, Level 11, 55 Clarence Street, Sydney, NSW, 2000 🖀 (02) 8381 3700 🗷 apco@packagingcovenant.org.au



